



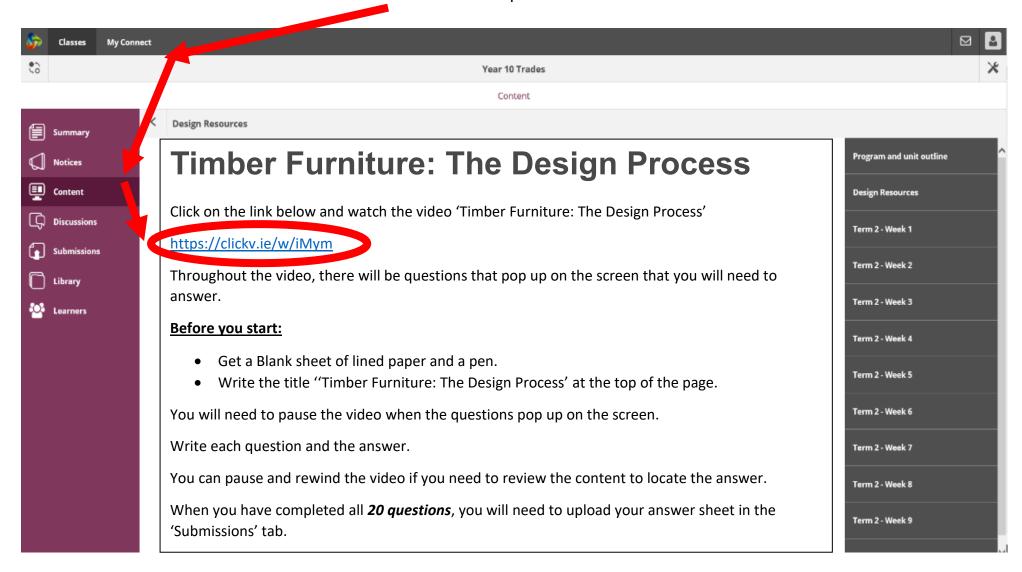
- ClickView is a Video Learning application that allows teachers and students to access online Curriculum Related Video Material to assist with their teaching and learning.
- You can access ClickView as a student 2 (two) different ways
  - Your teacher may provide you with a ClickView link to view a specific educational video related to your class topic/content.
  - You can go directly to the ClickView website <a href="https://clickview.cnc.wa.edu.au/">https://clickview.cnc.wa.edu.au/</a> to view all ClickView resources.
  - For both options you will need to log into ClickView.
- As a student you can log into ClickView using the same username and password that you use to log into 'Connect'.
- If you are unsure of your username and password, please call the College directly 9746 3500 for assistance.



# HOW TO ACCESS CLICKVIEW ClickView



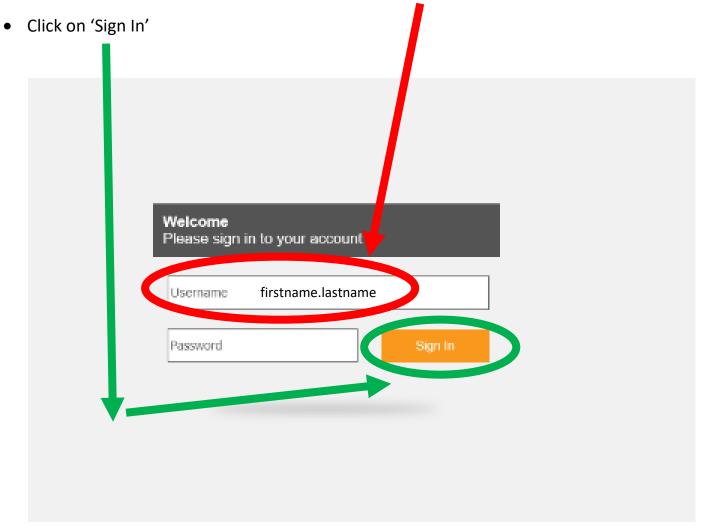
- Your teacher may post a ClickView link in the 'Content' section of your Connect class.
  - Click on the link provided.







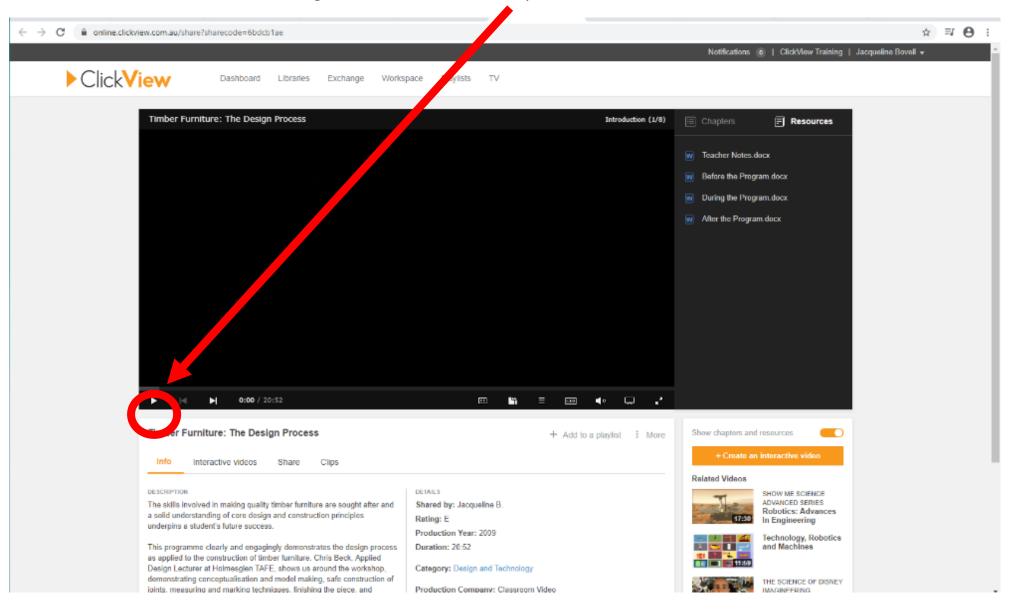
- When you click on the link, it will take you to the ClickView login page.
- Log into ClickView using your 'Connect' student 'username' and 'password'.







- You will be taken straight to the video that your teacher has chosen.
- To start watching the video, click on the 'Play' button







- Once you click the 'play' button, the video will start playing.
- You can pause or rewind the video at any time to review the content.
  - Your teacher may have included some questions that you need to answer into the video.
  - Make sure you check your 'Connect' page and review any of your teacher's instructions prior to watching the video.

